INSTALLATION and OPERATING INSTRUCTIONS for

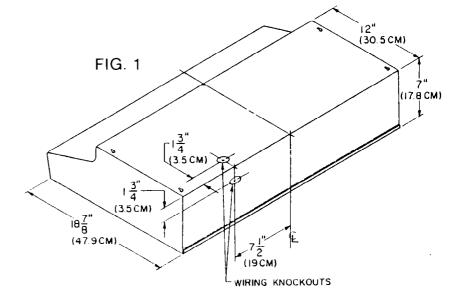
Whirlpool VENTLESS RANGE HOOD RHH 2600 SERIES

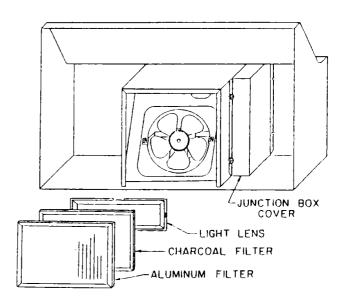
TO INSTALL RANGE HOOD -

For most efficient operation, top of hood should be approximately 66 inches (137.6 CM) from floor.

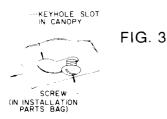
- Mark locations for electrical wiring from dimensions given in Figure 1.
- Cut hole to accomodate electrical wiring Be sure to minimize opening through outside walls or the ceiling. These will have to be sealed later.
- Run wire through wall or cabinets according to National Electrical Code and applicable local codes.
 DO NOT turn power on until installation is complete.
- Remove screws holding junction box cover. See Figure 2.
- Lift the hood into position and mark the location of each of the four keyhole mounting slots.
- Remove the hood and start all four screws in the center of the narrow neck of the keyhole slot marked on the cabinet bottom. See figure 3.
- Lift the hood into position simultaneously feeding the electrical wire through the knockout.
- Tighten four mounting screws to secure hood to cabinet. Be sure the screw heads are in the narrow neck of the keyhole slot.
- Complete electrical wiring in the junction box according to the National Electrical Code and applicable local codes.

NOTE: This unit must be permanently grounded according to the latest National Electrical Code and applicable local codes.









0192

CARE OF FILTERS

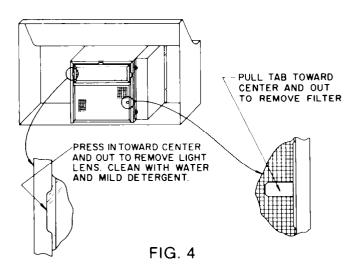
A. ALUMINUM FILTER: For greatest efficiency, the permanent type aluminum filter should be removed and cleaned periodically.

To clean, the filter should be soaked in hot water and detergent, then thoroughly rinsed. The aluminum filter can be cleaned in a dishwasher.

B. CHARCOAL FILTER: This filter should be inspected periodically and when it becomes saturated, should be replaced. There are no effective means of reactivating charcoal filters.

LIGHTS:

Do not use bulb larger than 60 watts in light socket.

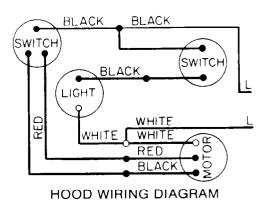


CARE OF FAN MOTOR:

Fan motor has life time sealed bearings that never need oiling under normal usage. A few drops on each bearing after three years of heavy usage will prolong the motor life. Clean motor with a damp cloth and grease cutting detergent when a heavy coating of grease has accumulated.

CARE OF EXTERIOR SURFACES:

Your range hood is a beautifully finished addition to your kitchen and requires only the care you give your range to preserve its lasting beauty. Clean with a mild detergent to preserve finish. DO NOT use abrasive cleaners.



Whirlpool franchised TECH-CARE* service

If your WHIRLPOOL appliance ever needs service anywhere in the United States, help is just a phone call away. . .to your nearest TECH-CARE service representative.

Whirlpool maintains a nationwide network of franchised TECH-CARE service companies to fulfill your warranty and provide after-warranty service and maintenance to keep your WHIRLPOOL appliance in peak condition.

You'll find your nearest TECH-CARE service company listed in your local telephone book Yellow Pages under Washers/Dryers—Repairing or Servicing. Should you not find a listing, dial free, the Whirlpool COOL-LINE® service assistance telephone number (800)253-1301. When calling from:

 Michigan
 Dial (800) 632-2243

 Alaska & Hawaii
 Dial (800) 253-1121

If you move. .

Call the TECH-CARE service representative in your local area. He'll see to the installation of WHIRLPOOL appliances in your new home, promptly, expertly and fairly priced to you.

Helpful hints. .

You can help your TECH-CARE service representative give you faster service if you include the model and serial number of your appliance when requesting service. Also, retain your sales slip and warranty to verify your warranty status.

Remember. .

Your TECH-CARE service representative is specially trained in the expert repairing and servicing of your WHIRLPOOL appliances. He can help you maintain the quality originally built into your WHIRLPOOL appliance. So why not take the time, now, to look up his telephone number and jot it down in the space provided below.

My TECH-CARE service representative's telephone number is:

Range hood model number:

Range hood serial number:

Purchase and/or installation date:



Benton Harbor, Michigan. Automatic Washers. Clothes Dryers, Freezers, Refrigerator-Freezers. Ice Makers. Dishwashers, Built-in Ovens and Surface Units, Ranges, Microwave Ovens, Food Waste Disposers, Compactors, Room Air Conditioners, Dehumidifiers, Central Heating and Air Conditioning Systems.